

Paper 1101

METHODOLOGIES AND PROPOSALS TO FACILITATE THE INTEGRATION OF SMALL AND MEDIUM CONSUMERS IN SMART GRIDS

Carlos ÁLVAREZ IIE-UPV – Spain <u>calvarez@die.upv.es</u>

Camilo CARRILLO U. Vigo – SPAIN carrillo@uvigo.es

Sergio VALERO-VERDU UMH, Elche – SPAIN Svalero@umh.es José I. MORENO U. Carlos III de Madrid – Spain joseignacio.moreno@uc3m.es

> Ignacio J. RAMÍREZ U. Zaragoza – SPAIN ijramire@unizar.es

Antonio GABALDÓN ETSII, Cartagena – SPAIN Antonio.gabaldon@upct.es Gregorio LÓPEZ U. Carlos III de Madrid - SPAIN <u>Gregorio.lopez@uc3m.es</u>

Javier MATANZA IIT-ICAI - SPAIN jmatanza@icai.comillas.edu

MariCarmen RUIZ UPCT, Cartagena - SPAIN maricarmen.ruiz@upct.es

ABSTRACT

Future power grids need to be flexible on the demand side to develop a credible energy policy, and in particular the integration of renewable. This objective will need a more active consumer. The demonstration of customer capabilities is an important challenge for small and medium-sized segments, since their potential (contribution to load curve) is undoubtedly of interest. REDYD-2050 (http://www.redyd2050-der.eu/) is a research network funded by Spanish Government (2015-17) that integrates seven groups that develop research in key technologies to achieve an integral development of Demand Response (DR). This article presents the objectives of the network, including integrating technologies and proposing innovative solutions to DR concerns such as: modelling and aggregation; Automation; Application of ICT; Implementation in markets; Price and consumption forecasts, or monitoring and verification.

INTRODUCTION

The purpose of REDYD-2050 is to exchange knowledge and experiences that will support the development and deployment of Demand Response (DR) in power systems, while demonstrating the DR's technical capacity face to the more "conventional" supply-side resources. The principle of equality in capabilities must be demonstrated and verified for DR (for example, it has been established in US regulations, see [1]), and this issue needs the development of new methodologies and proposals. The so-called "Energy Union" is one of the thematic priorities for the European Commission (EC), where DR could play a key role in energy policy. EC states (see the Energy Market Framework Strategy report to European Parliament, [2]) that the future electricity market should have at its core an active consumer taking advantage of new Technology to reduce their costs, and allowing that customer fully participate in the energy

transition. From the economic point of view, the Energy Commissioner stated [3] that "... the business case for more active participation of demand is clear - demand side response alone could save our economy up to 100 Billion Euro per year ... ". Small and medium users account for more than 50% of consumption, so their contribution to this savings is of high economic interest, and they need a demonstration and in-depth exploration of their possibilities. The situation in other countries is similar. In the USA the response is low but the potential, if developed, can be high (i.e., around 60% of peak reduction can be achievable from the participation of small segments, see [4]). To help answer what remains to be done with DR, working groups were formed by DoE and FERC in four areas [4]: Cost effectiveness; Measurement and verification; Program design and implementation and Tools and methods. The rest of this paper is devoted to show REDYD-2050 contributions and future development in some of these areas.

RESEARCH AREAS OF INTEREST

Exploiting DR resources in small customer segments has three major advantages: different kinds of capability and availability; geographical distribution of the resource and reliability (a large amount of resources with similar potentials). However, it has serious drawbacks: how to select resources (identification of demand patterns, monitoring and segmentation of demand), how to validate the flexibility and the response of those resources (modeling and control of loads), the conversion of the consumer into "prosumer" (prediction of demand and generation, and their management), how to inform and, at the same time, guarantee the security of that information (education, cyber-security), how to add demand enabling the performance of aggregators (and CSP, BRP or LSE) and, finally, the improvement of DR cost-effectiveness (response optimization, ICT management, price prediction, eMKT market Synergies with energy efficiency, ...). Due to the aforesaid arguments, DR



"problem" is so complex that it is impossible at the Department or Institute levels achieve an optimal resolution. This makes necessary the collaboration of a network of experts in several of these fields, in a way that allows the ensemble to be competitive at international level. Figure 1 shows the "specialties" and synergies expected to be jointly developed by the seven groups that integrate REDYD-2050.

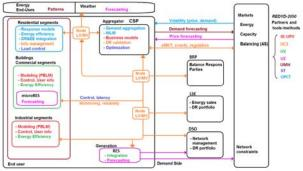


Figure 1. Interrelation and interaction amongst different actors in DR according to REDYD's points of view.

THE PARTICIPATION OF ACTIVE CUSTOMERS IN ELECTRICTY MARKETS

Pros and cons of Residential DR

The situation of markets shows that small customers need some additional feedback: awareness of their contribution to system sustainability, understandable information from smart meters or increased revenue from markets. With respect to this last remark, the information from markets (see fig. 2) points out that present revenue is mainly due to capacity options, but the role of elasticity of demand ought be enhanced in future scenarios.

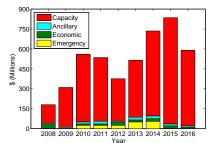


Figure 2. PJM Revenue for Economic and Load Management DR Markets. Adapted from [5] (2016 as of 11/2016).

The possibility of increasing customer revenue arises as a way to reduce the incertitude with respect to new investments due to DR and, in this way, enhance energy and flexibility of demand. This could be achieved with the participation of customers in complex DR products (i.e., policies for both Energy and AS Markets). Moreover, DR policies for these markets can share ICT and modelling methodologies. As in other markets, the participation of the customer needs a minimum level of demand flexibility (usually, some hundred of kW). This is an important barrier for customer engagement, i.e., this participation needs to perform an aggregation of elemental demands. Moreover, the customer/aggregator requires an easy methodology to build and evaluate energy and cost curves, and estimate achievable revenue through DR and Energy Efficiency (EE).

Modelling and Aggregation

The diversity in the approaches for these research areas deals both with the elemental load model and the aggregation processes. With respect to elemental models, REDYD option is Physically-Based Load Models (PBLM) which involves the development of RC networks which characterize sub-models, representing energy flows between an appliance, the dwelling where the load renders the service and the environment. The overall model has several components (sub-models):

- Dwelling/environment sub-models (see figure 3a), i.e. models that represents heat losses, through walls (h_a , a_w), the floor (a_{rg}), windows (a_g); as well as heat gains, solar radiation (H_{sw}), internal gains due to inhabitants/residents (H_r) or appliances (H_a) running inside the dwelling (i.e. lighting, TV). The model takes into account heat storage from the specific heat of walls (C_w) and air mass (C_a) (or roof/ground (C_{rg}) if necessary).

- The state variables that usually are temperatures: Internal/indoor (X), walls (X_w) and roof/ground (X_{rg}).

- System inputs: external temperature (X_{ext}) and heat sources: load conversion (H_{ch}) , heat gains by radiation (H_{sw}, H_w) or the work of other loads (H_a) .

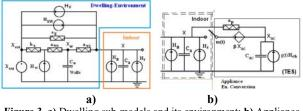


Figure 3. a) Dwelling sub-models and its environment; b) Appliance energy conversion for TES loads

Another model is the energy conversion into the appliance, i.e. electric power is converted to heat (space heating), "cold" (air conditioning), or hot water (WH). This is represented in fig. 3b by a current source (H_{ch}).

And finally, there are one or several control mechanisms which decide if the load demands more or less power, i.e. a thermostat in some loads (these are m(t) and g(t) in figure 4, driven by X(t), the indoor temperature and $X_{ac}(t)$ the temperature of storage materials: bricks, ice,...).

With respect to the aggregation processes, they involve selecting loads with similar characteristics to achieve a minimum level of response (100kW). Right now, the first alternative for the evaluation of aggregation is to write and solve equations for each load modeled in figures 3 and 4. Then, it is computed an average power for the aggregated load (through Monte Carlo simulation). This procedure needs the simulation of large numbers of loads



(200-1000) and a lot of computation time (around 1-2h). This procedure is feasible for DR in Energy Markets but not for AS markets, where the time for load response is in the range of minutes. Here, REDYD proposal is to reduce the complexity of the models (while balancing precision requirements) is to use representative loads (average) whose probability density function is associated to stochastic partial differential equations. This can be obtained by Fokker-Planck equations (see [6]) in a shorter time (10-20 seconds or less). Figure 4 shows an example about the possibilities of these models which are to be detailed in a CIRED companion paper.

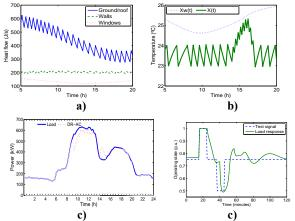


Figure 4. a) Heat flows resulting from the elemental model; b) State variables (temperatures); c) Aggregated response (Monte-Carlo) for DR price-response; d) Aggregated response (Fokker-Planck) for AS.

Feedback from Smart Meters (SM)

The verification of load response is another important concern. At present, the capabilities of SM are underused. The customer should receive more information from SM to manage and take decisions with respect to DR&EE. Likewise, the aggregator should use this information to verify and certify the response. The proposal of REDYD is to use Non Intrusive Load Monitoring (NIALM) methodologies to reduce the implementation costs of DR while take profit from capabilities of existing resources (SM). NIALM approaches can be classified in micro and macro-scale [7]. Macro-scale option is compatible with the information supplied by SM without additional devices. Hidden-Markov Chains are very popular methods in the literature [7] because they have a good performance and allow to extract patterns of elemental loads. Perhaps their main problem arises when loads are changing in patterns due to DR. To overcome this obstacle, Integral Transforms arise as an alternative to disaggregate typical DR loads (HVAC, WH) [7]. These patterns can be used both for verifying load response and to fit parameters of the elemental models described in the last section.

Economic models for DR&EE

It is necessary, in order to fully describe the offers resulting from DR&EE the evaluation of the involved costs and revenues, before the price for these offers can be set up. The value of each kW package (ϵ/kW -year) to be offered (in this example, for capacity markets), can be obtained by the equation:

$$Offer = \left[\left(CA + IC * cic + \sum_{k} (ICT_{k} * citc_{k}) - INC + AGG * life \right) - (1) - \left(\sum_{i=1}^{life} (ENER * price_{i}) + AIC + OM * life \right) \right] \frac{1}{PWR * cmyears}$$

where the coefficients are explained in table 1

TABLE I: Coefficients for the economic model (1)	
Short name	Description
CA	Initial (capital) costs
IC, AIC	installing and avoiding installing costs
ICT	ICT costs
cic	Installing coefficient (% attributable to DR)
OM	Operating and Maintenance
PWR, ENER	Change in power or energy due to DR&EE
INC	Incentives, subsidies
AGG	Aggregator costs
life	Lifespan of DR or EE action
price	Energy price
cmyears	Operational lifetime of policy in market

Figure 5 shows the evaluation of these offers according to some of the parameters considered in (1). Power is computed with the previously described models.




Figure 5. Offers' elasticity due to "cmyears" parameter; a) revenues during all the lifetime of EE policy; b) Revenues during 5 years

As seen on fig 5, the value of these offers and their effectiveness depends during its lifetime on the behaviour of markets price. In this way, and to avoid further problems, it is necessary to considerer problems such are price forecasting and market's volatility. The team of REDYD-2050 has developed some tools to perform energy price-forecasting based on non-parametric estimation and neural networks [8]. The study of volatility and market dependencies has been performed through the so-called permutation entropy [9]. This method allows to deal with the seasonal component of the price series before the analysis, improving the capability of the method for the detection of changes in dependence levels along time through the filtering of seasonal patterns in prices (for instance, daily, weekly).





- [2] COM(2015) 339 final: Communication from the EC on a New Deal for Energy Consumers
- [3] Arias M., "A modern Energy Union for competitive, secure and sustainable energy for the European Industry", 2015 Euro Economic Congress, Poland.
- [4] DoE, FERC. "A National Forum on Demand Response",https://www.ferc.gov/industries/electric/i ndus-act/demand-response/dr-potential.asp.
- [5] PJM Demand Side Response Operations, "Markets Activity Report: Nov 2016", https://www.pjm.com
- [6] C. Alvarez et al., 2004 "Assessment and Simulation of the Responsive Demand Potential in End-User Facilities: Application to a University Customer", *IEEE Trans. on PWRS*, vol. 19-2, 1223-1232.
- [7] A. Gabaldón et al., 2017, "Residential end-uses disaggregation and demand response evaluation using integral transforms", *J. of Modern Power Systems and Clean Energy*, vol. 1, 1-14.
- [8] A. Gabaldón et al, 2010, "Development of a methodology for clustering electricity-price series to improve customer response initiatives. *IET Gener. Transm and Distribution*, vol. 4 (6), 706–715
- [9] M.C. Ruiz-Abellón et al., 2016, "Dependency-Aware Clustering of Time Series and its Application on Energy Markets", *Energies* vol. 9 (10), 809.

CONCLUSIONS

Consumer participation in electricity networks is of growing interest in the EU. The complexity of the problem makes it necessary to share and discuss experiences between researchers from different academic disciplines, consumers and, in general, agents and operators of networks and markets. The sharing of experiences within the framework of REDYD-2050 platform, and its dissemination, can contribute to improvements in the operation and planning of our systems. This paper presents different methodologies and tools to develop a model for the effective engagement of customers and aggregators (and other agents) in DR.

Acknowledgments

This work has been supported by Spanish Government (Ministerio de Economía, Industria y Competitividad) by grant No. ENE2015-70032-REDT.

REFERENCES

 FERC. Orders 745&755. "DR Compensation in Organized Wholesale Energy Markets". 2011; "Frequency Regulation Compensation in Organized Wholesale Power Markets". 2011.